

## BELL HOUSING ASSEMBLY BHP


Ref. No. P 09035 Release 10/2018 ENGINEERING - 1 of 2

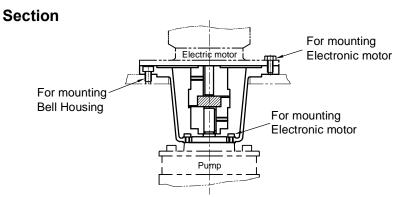
## A Polyhydron Group Company

### Description

The bell housing series BHP are designed for coupling Polyhydron make Radial Piston pumps series 1R, 2R, 11R and 12R to electric motors having metric flanges as per IS : 2223

These bell housings, along with the resilient shaft couplings provide good shaft alignment and help in reducing undue load on the pump and motor bearings as well as vibration and noise





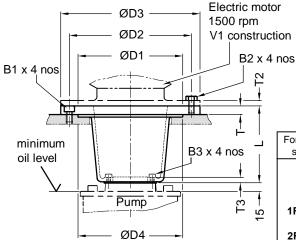
Hydraulic Symbol

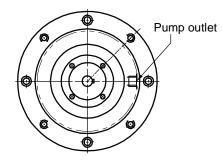


Dimensions in mm.



# Unit dimensions





**polyhydron pvt. Itd.** 78-80, Machhe Industrial Estate, Machhe, Belgaum - 590 014. INDIA.

		ctric mo f 1500												
For pump	kW	hp	Frame size	ØD1	ØD2	ØD3	ØD4	L	Т	T2	Т3	Bolt size		
series												B1	B2	B3
1R/1RE and 2R/2RE	0.75	1	80/90	130 16		165 200	130	130	16	10	15	M10	M10	M8
	1.1	1.5			165									
	1.5	2												
	2.2	3	100 / 112	180	215	250	180	145	16	11	18	M10	M12	M8
	3.75	5												
	5.6	7.5	132	230	265	300	230	170	16	12	18	M10	M12	M8
	7.5	10												
	9.4	12.5	160 / 180	250			250	200	20	13	18	M12	M16	M8
	11.2	15			300	350								
	15	20												
11R11RE and 12R/12RE	3.75	5	100 / 112	180	215	250	180	155	16	11	15	M10	M12	M10
	5.6	7.5	132	230	265	300	230	180	16	12	15	M10	M12	M10
	7.5	10												
	9.4	12.5	160 /180	250	300	350	250	205	20	13	15	M12	M16	M10
	11.2	15												
	15	20												
	18.75	25												
	22.5	30												

Note : # For other speeds consult factory.

 Phone
 : +91-(0)831- 2411001

 Fax
 : +91-(0)831- 2411002

 E-mail
 : polyhydron@gmail.com

 Website
 : www.polyhydron.com



12.5 & 15

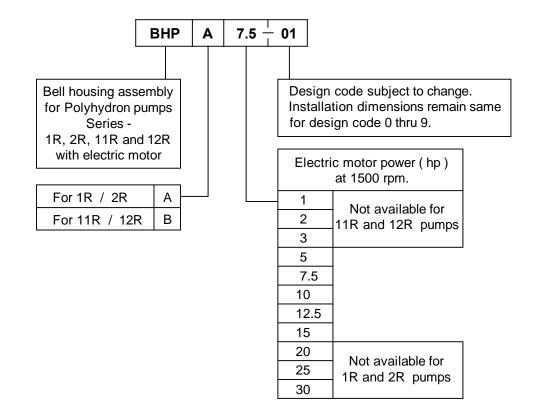
24.5

# **Technical specification**

-	Cast iron housing with flexible coupling							
Mounting style - Mounting position -		5 S						
-	Spider type.							
-	-20° to +70°C							
-	For 1R / 2R :							
	HP 1, 1.5 & 2	3 & 5	7.5 & 10					
	Mass 7.5	9.5	15					
	- - -	<ul> <li>Flange mounting.</li> <li>No limitations.</li> <li>Spider type.</li> <li>-20° to +70°C</li> <li>For 1R / 2R :</li> <li>HP 1, 1.5 &amp; 2</li> </ul>	<ul> <li>Flange mounting.</li> <li>No limitations.</li> <li>Spider type.</li> <li>-20° to +70°C</li> <li>For 1R / 2R :</li> <li>HP 1, 1.5 &amp; 2 3 &amp; 5</li> </ul>					

For 11R / 12R :								
HP	5	7.5 & 10	12.5, 15, 20, 25, 30					
Mass	10.7	20	29.5					

### **Ordering code**



All rights reserved.

Subject to change without notice.

Due to continuous improvement in the design of the product, the actual product supplied may look different than shown above. For critical applications, please ask for certified installation drawing.